

FREDERIQUE CONSTANT
GENEVE



O GET STARTED



- O1. GET THE APP

 Download the FREDERIQUE CONSTANT

 SMARTWATCH app for iPhone® or Android.
- 02. ACTIVATE BLUETOOTH ON YOUR PHONE
- O3. LAUNCH THE APP AND FOLLOW THE INSTRUCTIONS

 You will first be invited to create your own profile, then to pair your watch with the app and finally to
- 04. YOU ARE NOW READY TO USE YOUR SMARTWATCH VITALITY



set your own goals.











02 NAVIGATE

NAVIGATE ON THE SMARTWATCH VITALITY'S DIGITAL SCREEN

By pressing the crown pusher, you can scroll through your watch's different functions.







05 Functions





ACTIVITY TRACKING



WORKOUT



DYNAMIC COACH



CHRONOGRAPH





HEART RATE MONITORING



HEART RATE NOTIFICATIONS



BREATHING EXERCISE



SLEEP MONITORING



SMART SLEEP ALARMS



MESSAGES REVIEW



NOTIFICATIONS



WEATHER



WORLDTIMER





ALWAYS ON-TIME

SPECIFICITIES



CLOUD BACKUP & RESTORE



RECHARGEABLE BATTERY







ALWAYS ON-TIME

You won't ever need to set a time, day and date - traveling across time zones, the watch picks-up the time from your smartphone and displays the current time automatically.







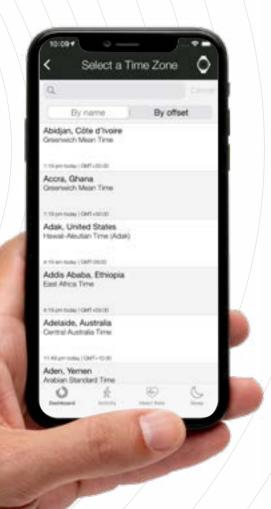


WORLDTIMER

You can choose to display a second time zone on your watch. A feature particularly useful when travelling in order to keep track of your time at home.











LOCAL TIME

For regular business travelers and globe dwellers, the local time is picked-up directly from your phone, enabling you to keep your watch on-time wherever you are.

The perfect addition to your second time zone indicator.









CHRONOGRAPH

The chronograph function can be launched directly on your watch's digital screen. Go to the chronograph function using the crown pusher.

- 01. Tap on your watch's digital screen to start the chronograph
- **02.** Tap on your watch's digital screen to stop the chronograph and press the crown pusher to confirm stop (you can also press the crown pusher directly).

PAUSE OPTION: When your chronograph is activated, push on the crown pusher to stop the chronograph, you can relaunch the chronograph by tapping on your watch's digital screen.

RESET: To reset the chronograph, you only have to switch to a new functionality by pressing the crown pusher.











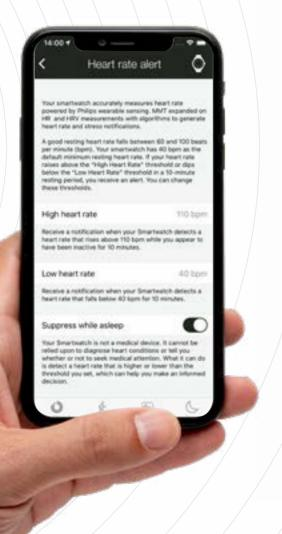
HEART RATE MONITORING

Your watch has an integrated optical heart rate measuring system powered by Philips Wearable Sensing. Philips being the leading provider of optical heart rate solutions, the sensor will provide accurate monitoring for cardiac, activity, health and fitness metrics. It offers an algorithm that extracts and processes the sensor's data, factoring out body motion, pigmentation and ambient light to produce highly accurate results.

The watch measures your Heart Rate throughout the day and night.











HEART RATE NOTIFICATIONS

Should your heart rate measure be too low or too high, you will get notified by your watch with a vibration and visual alert.

If your Heart Rate gets too low, an alarm can be triggered. If your Heart Rate is too high 10 minutes after resting, then alert can be triggered (not when active, only at rest).







8 314 STEPS

CALORIES.

ACTIVE MINUTES

WORKOUTS

Man your age

MAR 19 - MAR 25

6.45 KM

445 CALORIES

0 OF 5 THIS WEEK

BENCHMARK .

The benefits of walking extend to many aspects

1 H 14 MN

FUNCTIONS



ACTIVITY TRACKING

Keep track of your daily steps, calories burnt and total distance travelled. The companion app's charts will help you to get an overview of your results per week as well as compare your results to people of your age worldwide thanks to a benchmarking tool.









SLEEP MONITORING

Wear your watch at night or put it under your pillow to record your sleep. You can set your favorite mode in the app. The sleep monitoring function provides details on your sleeping pattern, including how much time you have spent in deep sleep, light sleep, or awake. It will also provide you with insights and tips on how to improve your sleep.









SMART SLEEP ALARMS

Set a smart sleep alarm that will help you to wake up at the best time based on your sleep cycle in order to feel rested and refreshed.

You can easily activate and disactivate the Smart Sleep Alarms via your watch's digital screen or within the companion App.







WEATHER

Local weather forecast including the maximum and minimum temperature are displayed on your watch's digital screen and in the companion app.











BREATHING EXERCISE

The Breathe function allows you to regulate your breathing and lower your stress level thanks to a quick and easy exercise.











MESSAGES REVIEW

Firstly, via the app, you will need to select the various applications for which you wish to receive notifications. You will be able to see the last five messages received on your watch screen based on the above service/app selection.

For example, the following apps can be selected amongst others:

Mail, Messages, Facebook, Twitter, WhatsApp, Instagram, Snapchat, LinkedIn, WeChat, Viber, Uber, KakaoTalk, Pinterest, Spotify etc.







Notifications

To use notifications, please activate the option below. This option inspects the battery life.

Notification with vibration Suppress while asleep

Battery charge complete Get active alerts

Activity progress

Bedtime suggestion

Reconnect alert

Low battery

FUNCTIONS



NOTIFICATIONS

Never miss a call, email or text message!

Customize your notifications and alerts directly from the app.







Get active alert

00 m/r

DE:00

17.00

Set a get active alert to remind you to move. Your watch will make a sound if you sit still for

Touch to adjust. Changes are saved automatically

Enable/disable this function

When inactive for

Start time

FUNCTIONS



GET-ACTIVE ALERTS

Set an alert to remind you to move if you've been idle for a set amount of time.

Customize your Get-Active alert in the companion app.









WORKOUT

The workout function can be launched directly on your watch's digital screen. Go to the workout function using the crown pusher.

- 01. Tap on your watch's digital screen to start the workout session
- 02. Tap on your watch's digital screen to stop the workout session
- **03**. Press the crown pusher to confirm stop otherwise it goes back to active after a few seconds (this is a security to avoid unwanted tap detection).

During the workout session, the heart rate sensor will take 1 measurement every 10 seconds. You will then be able to see in-depth results in your companion app.







DYNAMIC COACH

Get suggestions, tips, and information catered specifically to you based on your activity and sleep goals.







SPECIFICITIES



CLOUD BACKUP & RESTORE

Recover all your data, even if you lose your watch or phone. Your data is saved on your personal profile.









FREDERIQUE CONSTANT

SPECIFICITIES



RECHARGEABLE BATTERY

Your watch is equipped with a rechargeable battery that will last up to 11 days (depending on your usage). Your watch will need to be charged via the charging device provided with the watch.*

*Please refer to page 27 for indications and details





SPECIFICITIES



USB CHARGER INDICATIONS

Your watch will need to be charged via the charging cable provided with the watch. If plugged to a wall rather than a computer's USB port, please use a CE marked adapter with the following characteristics:

Input voltage: 100/240 V - 50hz 60hz

Output voltage: DC 5V (+-5%)
Maximum current: 500 mA

As shown on the opposite diagram, do not use a fast charging device nor a tablet charger.

Caution

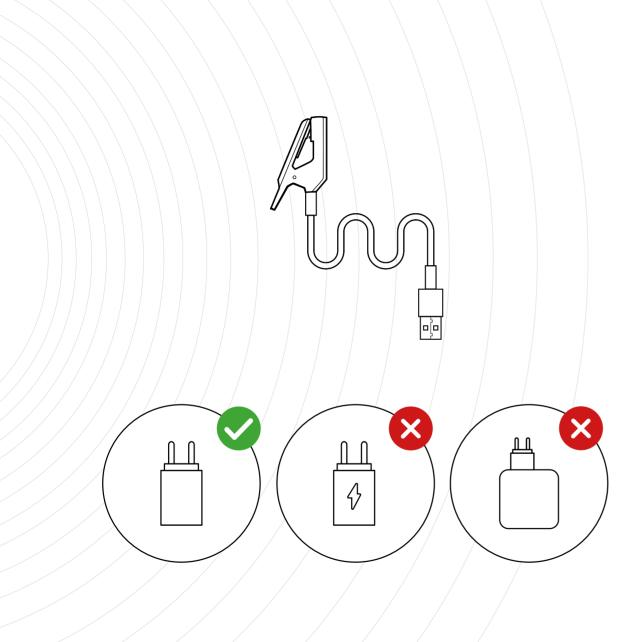
Loosen the cable while charging.

Never clip on other metal parts or items.

Always unplug the cable from the mains when the watch is fully charged.







04 LEGAL NOTICES



LEGAL NOTICES

USA CANADA

FREDERIQUE CONSTANT SA Chemin du Champ-des-Filles, 32 1228 Plan-les-Ouates Switzerland

NOTE

This equipment has been tested and found to comply with the limits for a Class B digital device, pursuant to Part 15 of the FCC Rules. These limits are designed to provide reasonable protection against harmful interference in a residential installation. This equipment generates, uses and can radiate radio frequency energy and, if not installed and used in accordance with the instructions, may cause harmful interference to radio communications. However, there is no guarantee that

interference will not occur in a particular installation. If this equipment does cause harmful interference to radio or television reception, which can be determined by turning the equipment off and on, the user is encouraged to try to correct the interference by one or more of the following measures:

- Reorient or relocate the receiving antenna.
- Increase the separation between the equipment and receiver.
- Connect the equipment into an outlet on a circuit different from that to which the receiver is connected.
- Consult the dealer or an experienced technician for help.

NOTICE

This device complies with Part 15 of the FCC Rules and with Industry Canada license-exempt RSS standard(s). Operation is subject to the following two conditions: (1) this device may not cause harmful interference, and (2) this device must accept any interference received, including interference that may cause undesired operation.

NOTICE

Changes or modifications made to this equipment not expressly approved by Frederique Constant SA may void the FCC authorization to operate this equipment.

ISED COMPLIANCE

This device complies with ISED Canada license-exempt RSS standard(s). Operation is subject to the following two conditions: (1) this device may not cause interference, and (2) this device must accept any interference, including interference that may cause undesired operation of the device.

Le présent appareil est conforme aux CNR d'ISDE Canada applicables aux appareils radio exempts de licence.

L'exploitation est autorisée aux deux conditions suivantes : (1) l'appareil ne doit pas produire de brouillage, et (2) l'appareil doit accepter tout brouillage radioélectrique subi, même si le brouillage est susceptible d'en compromettre le fonctionnement.





LEGAL NOTICES

EUROPE

FREDERIQUE CONSTANT SA Chemin du Champ-des-Filles, 32 1228 Plan-les-Ouates Switzerland

Declares that the product:

SMARTWATCH FC-287X5B4/6 Frequency range: 2402~2480MHz

Output power: 0 dBm

Antenna Gain: 1.5 dBi gain Software

version: 6.1.0

Hardware version: Rev 1

Comply with the following directive and regulations: 2014/53/EU (The Radio

Equipement Directive)

- 1. Health & safety (article 3.1.A of the red directive)
 Applied standard(s) EN 50663:2017; EN 62368-1:2014/A11:2017
- 2. Electromagnetic compatibility (article 3.1 B of the red directive)
 Applied standard(s) EN301489-1V2.2.3;
 EN301489-17V3.2.2; EN55032: 2012;
 EN55032:2015; EN55035:2017
- Radio spectrum (article 3.2 of the red directive)
 Applied standard(s) EN300328V2.2.2



